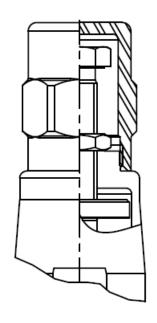


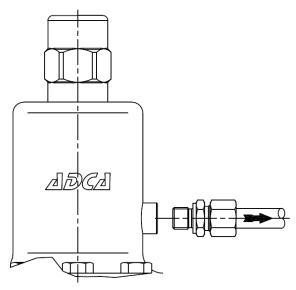


PRESSURE REDUCING AND PRESSURE SUSTAINING VALVE OPTIONS

Top cap (Tc)
(Adjusting screw sealing)



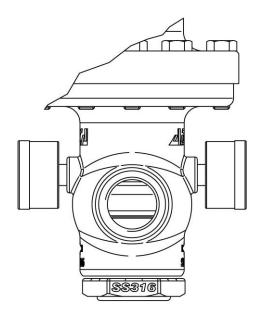
Leakage line connection (Llc) (To be piped to a safe place)



For maximum safety, when handling toxic or hazardous media, to avoid room contamination.

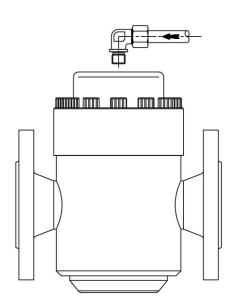
Recommended in a self-relieving regulator.

Pressure gauge connection (Pgc)



Can be applied in one or both sides.

Dome loaded (DI)

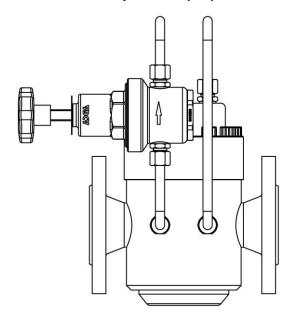


Operated by a smaller self-relieving pressure regulator. Reduced droop.



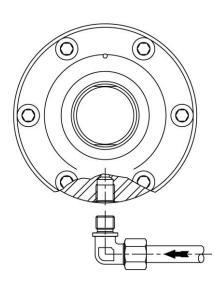


Pilot operated (Po)



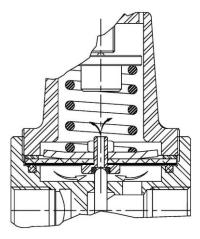
Maximum accuracy, reduced droop.

External feedback (Ef)

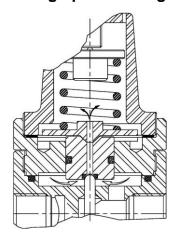


Better performance in case of high differential pressures. Reduced droop.

Self relieving - diaphragm design (RIv)



Self relieving - piston design (RIv)



Valve model	PRV25 PRW25	P15 PS15	P20	PS4	P7 PS7	PRV300 PS300	PRV30 PS30	PRV31 PS31	PRV41
Тс	NA	Α	Α	Α	Α	Α	Α	Α	Α
Llc	NA	Α	Α	Α	Α	Α	Α	Α	Α
Pgc	A 1)	A 2)	A 2)	A 2)	A 2)	A 1)	A 1)	A 1)	A 2)
DI	NA	Α	Α	Α	Α	Α	Α	Α	Α
Ро	NA	Α	Α	Α	NA	Α	Α	Α	Α
Ef	Α	Α	Α	S	S	A 3)	A 3)	A 3)	Α
RIv *	NA	NA	NA	NA	NA	Α	Α	Α	Α

^{*} Only applies to pressure regulators.

Key: A - Available against extra price; NA - Not available; S - Standard (no extra price);

- Pressure gauge (if directly connected): max. D63;
- Pressure gauge (if directly connected): max. D40.

 Except for PRV30, 31 and 300 1" DN 25 made from casted material.

